

# **ELECTRIC FRONT LOAD DRYERS**

8.0 Cu. Ft. EFMC617S TT/IW

Perfect Steam™ Dryer with Instant Refresh™ and IQ-Touch™ Controls





### SIGNATURE FEATURES



### INSTANT REFRESH™ CYCLE REVIVES FABRICS

Remove wrinkles and quickly refresh items with steam in 10 minutes.



### KEEPS CLOTHES LOOKING THEIR BEST

Clothes are gently tumbled while moisture sensors detect when clothes are dry to prevent over-drying. Customizable options and cycles allow you to care for every fabric.



15-MINUTE FAST DRY<sup>1</sup>

Quickly dry the items you need most.



### **ALLERGEN CYCLE**

Specialty cycle keeps clothes fresh.

### PRODUCT DIMENSIONS

 Height
 38"

 Width
 27"

 Depth
 31-1/2"

#### **MORE EASY-TO-USE FEATURES**

### **ENERGY STAR®-CERTIFIED**

Rigorously tested to do more with less. Electrolux dryers meet strict criteria to guarantee high-quality energy efficient performance.

#### PERFECT STEAM™ WRINKLE RELEASE OPTION

Gently releases wrinkles and reduces static to keep clothes looking their best.

### EXTENDED TUMBLE OPTION KEEPS CLOTHES TANGLE-FREE

Gently tumbles your clothes without heat to keep them tangle-free — perfect for when you cannot remove clothes right after the cycle ends.

### LARGEST CAPACITY DRYER

Dry more in each load. Our 8.0 cu.ft. dryers have the largest capacity for a standard 27" platform.<sup>2</sup>

### **PLATINUM STAR® LIMITED WARRANTY**

Our exclusive limited warranty that includes three-year coverage on parts and one year on labour.<sup>3</sup>

#### **9 CYCLES TO CARE FOR EVERY FABRIC**

Perfectly dry every item with tailored cycles for towels, allergen, delicates, and more.

### **REVERSIBLE DOOR FITS MORE ROOMS**

Enjoy easy loading no matter how your washer and dryer are configured.

### OPTIONAL PEDESTALS AND STACKING KIT FOR MORE INSTALLATION OPTIONS

Raise your units with optional pedestal drawers that provide extra storage. Or use the optional stacking kit for convenient placement in small spaces.

### **LUXURY-DESIGN® LIGHTING**

Conveniently find any article of clothing with premium LED lighting that provides visibility inside your dryer.

Available in:



Island White

Titanium

Island White (IW)

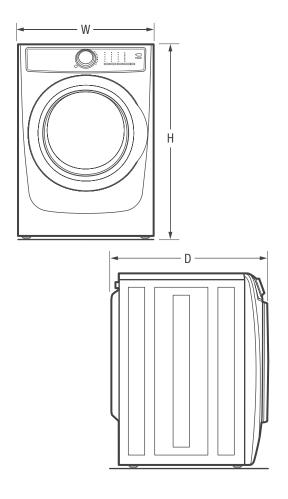
'Fast time based on 3 lb. DOE load.

<sup>2</sup>Based on manufacturer specifications among common 27" platforms.

Eligibility based on product registration with Electrolux North America within 60 days of purchase. Products must have been purchased on or after July 1, 2013. See limited warranty for details.



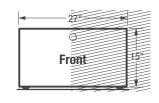
Capacity	8.0 Cu. Ft.
FEATURES	
Pull-to-Open Door	Yes
IQ-Touch™ Controls	Yes
Perfect Steam™ Dry System	Yes
Dry System	Luxury-Dry™
Sound System	Luxury-Quiet™
Lighting	Luxury-Design®
Tumble System	Gentle Tumble™
Moisture Sensor	Yes
Dryer Drum	Stainless Steel / Painted Steel
Tumble Speed (RPM)	50
Reversible Door	Yes
Adjustable Leveling Legs	Yes
ENERGY STAR®	Yes
NSF® Certified / Sanitize	100
CYCLES	
Timed Dry (30, 45, 60, 75), Allergen, Heavy Duty, Towels, Normal, 15-Min. Fast Dry, Casual, Delicates, Instant Refresh™	9
OPTIONS	
Temperature Selections	5
Add Steam	Yes
Electronic Auto Dry System	Yes
Manual Timed Dry Selections	4
Delay Start (Hours)	12
End-of-Cycle Chime	On/Off
Extended Tumble	Yes
Anti-Static	Yes
Line Dry	Yes
Shrink Guard	100
Dryness Levels	5
INSTALLATION OPTIONS	
Freestanding, Under Counter*, Stacked (Above Washer), Pedestal, Hidden (In Closet), Second Floor	Yes
4-Way Dryer Venting	Yes
ACCESSORIES	
Luxury-Glide® Pedestal with Spacious Storage Drawer-	
Titanium – PN# EPWD157STT Island White – PN# EPWD157SIW	Optional
	Optional
Dryer Stacking Kit – PN # STACKIT7X	Optional
Drying Rack – PN # A04840701	Optional
SPECIFICATIONS	
Colour –	
Titanium	П
Island White	IW
Maximum Exhaust Duct Length** (Ft.)	125
Power Supply Connection Location	Rear
Voltage Rating	240V/60 Hz/30A
Connected Load (kW Rating) @ 240 Volts	6.0
Amps@240 Volts	25
Heating Element @ 240 Volts (Watts)	5,400
Shipping Weight (Approx.)	141 Lbs.
"Side-by-Side units in under-counter installation require custom-built countertop an "Fligid metal duct preferred, Semi-rigid optional and allow deductions for elbows and Refer to Installation Guide on web for additional information. NOTE-Always consult local and national electric and plumbing codes. Refer to Produce.	d vents.

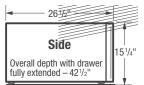


Height (without 15" Pedestal)	38"	
(with 15" Pedestal)	53-1/4"	
Width	27"	
Depth (to Centre of Arc Not Including Hose)	31-1/2"	
(with Door 90° Open)	50-5/8"	

## 15" Pedestal Drawer Installation

Elevates dryer height to 53 ¼". For detailed pedestal installation, refer to instructions included with pedestal or on web. Pedestal Installation may require modified utility hookup locations. For details, refer to Product Installation Guide on web.









### Electrolux Major Appliances, N.A.