## BP532310MM 24" Built-in Multi-function Oven



# BP532310MM

## 24" Built-in Multi-function Oven



#### **OVEN PROGRAMS**

- Ventitherm<sup>®</sup>/True Fan Convection
- Fast Heat Up
- Pizza Mode
- Conventional Cooking
- Bottom Heat
- Defrost
- Rotitherm<sup>®</sup> Roasting/Turbo Grilling
- Fast Grilling (with Rotisserie)
- Grilling (with Rotisserie)

#### OVEN FEATURES

- MaxiKlasse<sup>™</sup> 74L (2.61 cu. ft) capacity
- ThermiC° hot air cooking technology for perfect cooking
- Isoftont<sup>®</sup> Triple glazed glass door
- OptiSight<sup>®</sup> Interactive digital information display
- FloodLight<sup>®</sup> inclined flood light
- Pyroluxe<sup>®</sup> Plus self cleaning system
- Isoftont<sup>®</sup> triple glazed glass door
- ProFrame<sup>°</sup> Anti-fingerprint stainless steel
- 9 cooking functions including True Fan Convection
- Panoramic view window
- Metric and Imperial baking chart on interior of door
- Cooling fan
- Child safety lock

#### **OVEN CLEANING FEATURES**

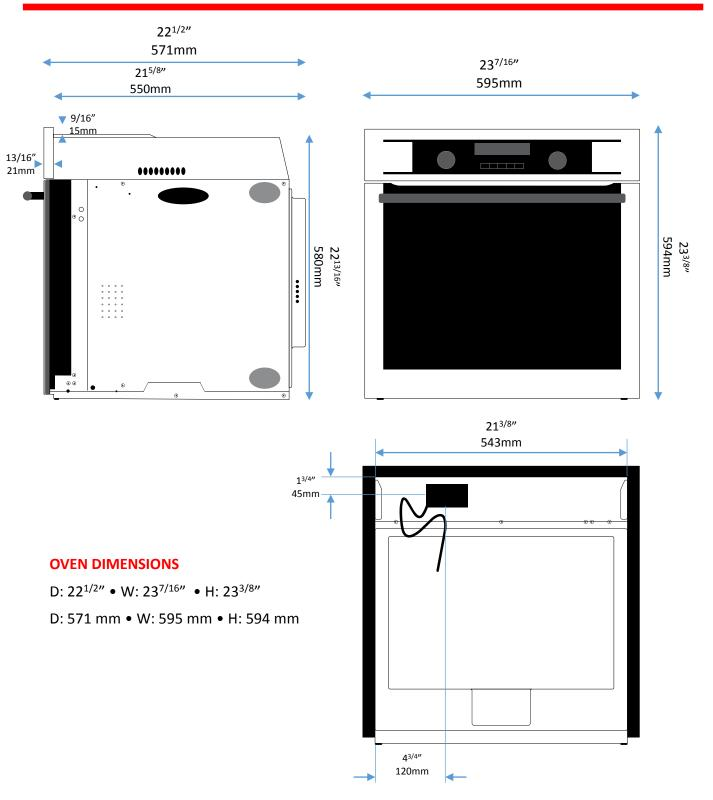
- Pyroluxe<sup>®</sup>PLUS enables you to meet even professional standards of cleanliness. By heating the oven to 500°C, this self-cleaning system reduces all food residue to a fine ash, which you can wipe away completely with a damp cloth
- Removable door and glass panes for easy cleaning

#### **OVEN ACCESSORIES**

- Grill/roasting pan
- Baking tray
- Rotisserie with support turnspit
- 2 chrome oven racks : 18<sup>3/8</sup>" W x 15<sup>3/16</sup>" D
- Optional full extension telescopic rails (TR3LFTV)



# Specifications BP532310MM





# Specifications (Column Installation)

### BP532310MM

#### **OVEN DIMENSIONS**

- D: 22<sup>1/2</sup>" • W: 23<sup>7/16</sup>" • H: 23<sup>3/8</sup>"
- D: 571 mm W: 595 mm H: 594 mm

#### **CUT-OUT DIMENSIONS**

- D: min. 23<sup>5/8</sup>" x W: min.22<sup>1/16</sup>" x H: 23<sup>1/4</sup>"
- D: min. 600mm x W: min.560mm x H: 590mm

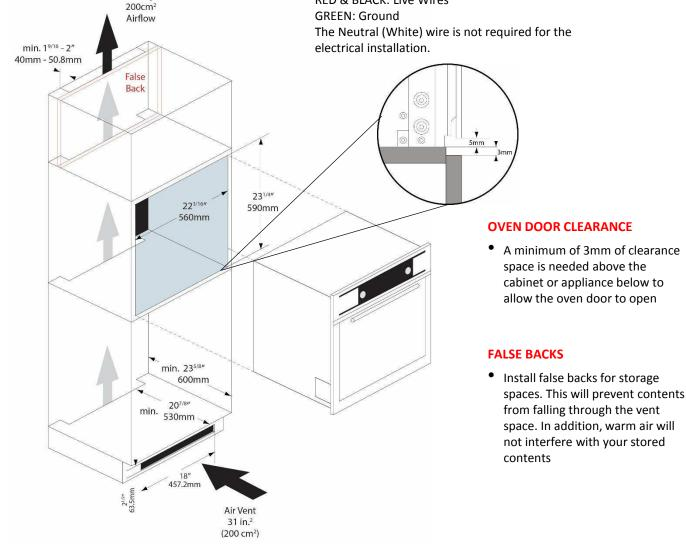
31″ sq.

#### **ELECTRICAL REQUIREMENTS**

220 / 240 Volt, 60Hz, 20 AMP, 3500W

#### \*IMPORTANT\*

- AEG ovens are supplied with a 5' long electrical cable and must be hard wired to the electrical supply
- AEG ovens uses the following wires: **RED & BLACK: Live Wires GREEN: Ground**





# Specifications (Under Counter Installation)

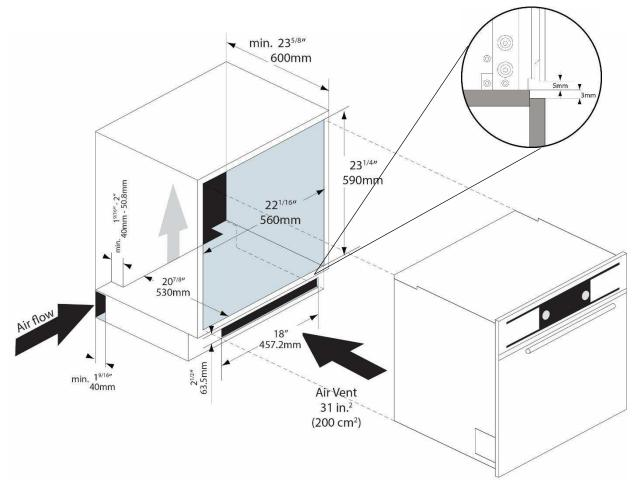
## BP532310MM

#### **AIR FLOW REQUIREMENTS**

- If the oven is being placed under the counter, there must be a minimum gap of 1<sup>9/16</sup>" (4cm) cut out of the shelf behind the oven to allow air to flow freely.
- If sufficient air flow is not provided, the life of the appliance will be shortened.
- Cut-out in the toe kick is optional and recommended.
- Bottom vent grill (7427640) available.

#### **OVEN DOOR CLEARANCE**

 A minimum of 3mm of clearance space is needed above the cabinet or appliance below to allow the oven door to open





# AEG

AEG Appliances are designed and manufactured to the highest standards. Each appliance is covered by a comprehensive 2-year parts and labour warranty.

Refer to product warranty policy for complete terms and conditions.

#### FOR PARTS AND SERVICE

Euro-Parts & Service 39822 Belgrave Road, Belgrave, ON. NOG 1E0 1 800 678 8352 (Canada) • 1 800 561 4614 (U.S.) www.euro-parts.ca • parts@euro-parts.ca • service@euro-parts.ca

AEG appliances are imported and distributed in North America by Euro-Line Appliances Inc. For more information, please visit one of our showrooms or <u>www.euro-line-appliances.com</u> <u>www.elawest.com</u>

#### EURO-LINE APPLIANCES INC.

871 Cranberry Court Oakville, ON L6L 6J7 Canada 905 829 3980 1 800 421 6332 marketing@euro-line-appliances.com

#### EURO-LINE APPLIANCES WEST INC.

2912 West 4th Avenue Vancouver, BC V6K 1R2 Canada 604 235 3980 1 855 ELA WEST (352 9378) info@elawest.com

