LG DISHWASHERS

LDT7808_

Top Control wi-fi Enabled Dishwasher with QuadWash™ and TrueSteam®

10 Wash Cycles
QuadWash™
TrueSteam®
SmartThinQ® Technology with wi-fi
LoDecibel™ Quiet Operation (42 dBA)
Inverter Direct Drive™ Technology
EasyRack™ Plus System
Height Adjustable 3rd Rack
Smooth Operating Racks
LED Tub Light
ENERGY STAR® Qualified

Tub Material - NeveRust™ Stainless Steel



Enjoy new ways to control your home with LG smart appliances

- · Get notifications when dishes are clean
- Monitor the cycle time from your smartphone
- · Works with the LG SmartThinQ®app



works with the Google Assistant







Hybrid Condensing Drying System Find of Cycle Indicator Find Mater Heater Find Safety Float Switch (Leaks) Find Insulation (Damping Sheet, Sound Absorbing Material (Felt), Base) Find Insulation (Damping Sheet, Sound Absorbing Material (Felt), Base) Find Find Find Find Find Find Find Find		
Hidden Water Heater Yes Safety Float Switch (Leaks) Yes Solit (Turbidity) Sensor Yes Tub Insulation (Damping Sheet, Sound Absorbing Material (felt), Base) BPA-Free Nylon Coated Racks and Tines Yes Anti-Bacterial Treatment (Sump, Inner / Outer filter, Drain pump case, Drain hose) BBAacterial Treatment (Sump, Inner / Outer filter, Drain pump case, Drain hose) Balanced Door Yes 3-Stage Filtration System Yes SmartThinQ® SMART FEATURES wi-fi Enabled Yes Voice Activation Yes Works with Google Assistant and Amazon Alexa SmartDiagnosis™ Yes POWER RATINGS ENERGY STAR® Qualified Yes CEE Tier 1 Energy Use (kWh/Year) 258 kWh/Year Water Factor (WF) 28.8 DIMENSIONS / CLEARANCES / WEIGHT Product Dimensions (in) (W x H x D) 23 3/4" x 33 5/8" x 24 5/8" Product Weight (lbs) 92.2 lbs Depth with Door Closed with Handle (in) 26 7/8" Depth with Door Open (in) 50 1/2" Carton Dimensions (in) (W x H x D) 28" x 34 3/4" x 29 5/8" Shipping Weight with Carton (lbs) 14 a lbs LIMITED WARRANTY Labor 1 Year Parts 1 Year Control Board and Rack Parts 5 Years Direct Drive Motor 10 Years Stainless Steel Door Liner or Tub Lifetime UPC CODES LDT7808BD (Black Stainless Steel) 048231339919	Hybrid Condensing Drying System	Yes
Safety Float Switch (Leaks) Soil (Turbidity) Sensor Yes Tub Insulation (Damping Sheet, Sound Absorbing Material (felt), Base) BPA-Free Nylon Coated Racks and Tines Yes Anti-Bacterial Treatment (Sump, Inner / Outer filter, Drain pump case, Drain hose) Balanced Door 3-Stage Filtration System Wres SmartThinQ® SMART FEATURES Wi-fi Enabled Yes Voice Activation Yes Works with Google Assistant and Amazon Alexa SmartDiagnosis™ Yes POWER RATINGS ENERGY STAR® Qualified Yes CEE Tier 1 Energy Use (kWh/Year) Water Factor (WF) 2.8 DIMENSIONS / CLEARANCES / WEIGHT Product Dimensions (in) (W x H x D) 2.2 13 3/4" x 33 5/8" x 24 5/8" Product Weight (lbs) Depth with Door Closed with Handle (in) 2.6 7/8" Depth with Door Open (in) Carton Dimensions (in) (W x H x D) Shipping Weight with Carton (lbs) 104.3 lbs LIMITED WARRANTY Labor Parts 1 Year Control Board and Rack Parts 1 Year Control Board and Rack Parts 1 Year Stainless Steel Door Liner or Tub UPC CODES LDT7808BD (Black Stainless Steel) 0 48231339919	End of Cycle Indicator	Yes (Beeper + END indication on display)
Soil (Turbidity) Sensor Tub Insulation (Damping Sheet, Sound Absorbing Material (felt), Base) BPA-Free Nylon Coated Racks and Tines Anti-Bacterial Treatment (Sump, Inner / Outer filter, Drain pump case, Drain hose) Balanced Door 3-Stage Filtration System Yes SmartThinQ® SMARTFEATURES Wi-fi Enabled Yes Works with Google Assistant and Amazon Alexa SmartDiagnosis™ Yes POWER RATINGS ENERGY STAR® Qualified Yes CEE Tier 1 1 Energy Use (kWh/Year) 258 kWh/Year Water Factor (WF) 28 DIMENSIONS / CLEARANCES / WEIGHT Product Dimensions (in) (W x H x D) 28 7 18 18 29 18 18 18 18 19 19 19 19 19 19 19 19 19 19 19 19 19	Hidden Water Heater	Yes
Tub Insulation (Damping Sheet, Sound Absorbing Material (felt), Base) BPA-Free Nylon Coated Racks and Tines Anti-Bacterial Treatment (Sump, Inner / Outer filter, Prain pump case, Drain hose) Balanced Door 3-Stage Filtration System Yes SmartThinQ® SMART FEATURES wi-fi Enabled Yes Voice Activation Yes Works with Google Assistant and Amazon Alexa SmartDiagnosis™ Yes POWER RATINGS ENERGY STAR® Qualified Yes CEE Tier 1 Energy Use (kWh/Year) Water Factor (WF) 28 kWh/Year Water Factor (WF) 28 JA'* x 33 5/8" x 24 5/8" Product Dimensions (in) (W x H x D) 23 3/4" x 33 5/8" x 24 5/8" Product Weight (Ibs) Depth with Door Closed with Handle (in) 26 7/8" Depth with Door Open (in) Carton Dimensions (in) (W x H x D) Shipping Weight with Carton (Ibs) LIMITED WARRANTY Labor Parts 1 Year Control Board and Rack Parts 1 Year Control Board and Rack Parts 5 Years Lifetime UPC CODES LDT7808BM (Matte Black Stainless Steel) 0 48231339919	Safety Float Switch (Leaks)	Yes
Material (felt), Base) Yes Anti-Bacterial Treatment (Sump, Inner / Outer filter, Drain pump case, Drain hose) Yes Balanced Door Yes 3-Stage Filtration System Yes SmartThinQ® SMART FEATURES Yes wi-fi Enabled Yes Voice Activation Yes Works with Google Assistant and Amazon Alexa SmartDiagnosis™ Yes POWER RATINGS Yes ENERGY STAR® Qualified Yes CEE Tier 1 Energy Use (kWh/Year) 258 kWh/Year Water Factor (WF) 2.8 DIMENSIONS / CLEARANCES / WEIGHT Product Dimensions (in) (W x H x D) 23 3/4" x 33 5/8" x 24 5/8" Perduct Weight (lbs) 92.2 lbs Depth with Door Closed with Handle (in) 26 7/8" Depth with Door Open (in) 50 1/2" Carton Dimensions (in) (W x H x D) 28" x 34 3/4" x 29 5/8" Shipping Weight with Carton (lbs) 104.3 lbs LIMITED WARRANTY Labor 1 Year Labor 1 Year Ontrol Board and Rack Parts 5 Years Direct Drive Motor 10 Years Stainless Steel Door Liner or Tub Lifetime UPC CODES LDT7808BM (Matte Black Stainless Steel) 048231339919	Soil (Turbidity) Sensor	Yes
Anti-Bacterial Treatment (Sump, Inner / Outer filter, Drain pump case, Drain hose) Balanced Door Yes 3-Stage Filtration System Yes 3-Stage Filtration System Yes MartThinQ® SMART FEATURES wi-fi Enabled Yes Voice Activation Yes Works with Google Assistant and Amazon Alexa SmartDiagnosis™ Yes POWER RATINGS ENERGY STAR® Qualified Yes CEE Tier 1 1 Energy Use (kWh/Year) 258 kWh/Year Water Factor (WF) 28 DIMENSIONS / CLEARANCES / WEIGHT Product Dimensions (in) (W x H x D) 23 3/4" x 33 5/8" x 24 5/8" Pepth with Door Closed with Handle (in) 26 7/8" Depth with Door Closed with Handle (in) 26 7/8" Depth with Door Open (in) 50 1/2" Carton Dimensions (in) (W x H x D) 28" x 34 3/4" x 29 5/8" Shipping Weight with Carton (lbs) 10.4.3 lbs LIMITED WARRANTY Labor 1 Year Parts 1 Year Control Board and Rack Parts 5 Years Direct Drive Motor 10 Years Stainless Steel Door Liner or Tub Lifetime UPC CODES LDT7808BM (Matte Black Stainless Steel) 048231339919		Yes
Drain pump case, Drain hose) Yes 3-Stage Filtration System Yes SmartThinQ® SMART FEATURES wi-fi Enabled Yes Voice Activation Yes Works with Google Assistant and Amazon Alexa SmartDiagnosis™ Yes POWER RATINGS ENERGY STAR® Qualified Yes CEE Tier 1 Energy Use (kWh/Year) 258 kWh/Year Water Factor (WF) 2.8 DIMENSIONS / CLEARANCES / WEIGHT Product Dimensions (in) (W x H x D) 23 3/4" x 33 5/8" x 24 5/8" Product Weight (lbs) 92.2 lbs Depth with Door Closed with Handle (in) 26 7/8" Depth with Door Closed with Handle (in) 26 7/8" Depth with Door Open (in) 50 1/2" Carton Dimensions (in) (W x H x D) 28" x 34 3/4" x 29 5/8" Shipping Weight with Carton (lbs) 104.3 lbs LIMITED WARRANTY Labor 1 Year Parts 1 Year Control Board and Rack Parts 5 Years Direct Drive Motor 10 Years Stainless Steel Door Liner or Tub Lifetime UPC CODES LDT7808BM (Matte Black Stainless Steel) 048231339919	BPA-Free Nylon Coated Racks and Tines	Yes
Stage Filtration System SmartThinQ® SMART FEATURES wi-fi Enabled Yes Voice Activation Yes Works with Google Assistant and Amazon Alexa SmartDiagnosis™ Yes POWER RATINGS ENERGY STAR® Qualified Yes CEE Tier 1 1 Energy Use (kWh/Year) 258 kWh/Year Water Factor (WF) 2.8 DIMENSIONS / CLEARANCES / WEIGHT Product Dimensions (in) (W x H x D) 23 3/4" x 33 5/8" x 24 5/8" Pepth with Door Closed with Handle (in) 26 7/8" Depth with Door Open (in) 50 1/2" Carton Dimensions (in) (W x H x D) Shipping Weight with Carton (lbs) 104.3 lbs LIMITED WARRANTY Labor 1 Year Control Board and Rack Parts Direct Drive Motor Stainless Steel Door Liner or Tub LIFITIME UPC CODES LDT7808BM (Matte Black Stainless Steel) 1 048231339919		Yes
SmartThinQ® SMART FEATURES wi-fi Enabled Yes Voice Activation Yes Works with Google Assistant and Amazon Alexa SmartDiagnosis™ Yes POWER RATINGS *** **PROWER STAR® Qualified** **Pressor Star® Qualified**	Balanced Door	Yes
wi-fi Enabled Yes Voice Activation Yes Works with Google Assistant and Amazon Alexa Smart Diagnosis™ Yes POWER RATINGS ENERGY STAR® Qualified Yes CEE Tier 1 Energy Use (kWh/Year) 258 kWh/Year Water Factor (WF) 2.8 DIMENSIONS / CLEARANCES / WEIGHT Product Dimensions (in) (W x H x D) 23 3/4" x 33 5/8" x 24 5/8" Popth with Door Closed with Handle (in) 26 7/8" Depth with Door Open (in) 50 1/2" Carton Dimensions (in) (W x H x D) 28" x 34 3/4" x 29 5/8" Shipping Weight with Carton (lbs) 104.3 lbs LIMITED WARRANTY Labor 1 Year Parts 1 Year Control Board and Rack Parts 5 Years Direct Drive Motor 1 to Years Stainless Steel Door Liner or Tub Lifetime UPC CODES LDT7808BM (Matte Black Stainless Steel) 048231339916	3-Stage Filtration System	Yes
Voice Activation Yes Works with Google Assistant and Amazon Alexa Smart Diagnosis™ Yes POWER RATINGS ENERGY STAR® Qualified Yes CEE Tier 1 Energy Use (kWh/Year) 258 kWh/Year Water Factor (WF) 2.8 DIMENSIONS / CLEARANCES / WEIGHT Product Dimensions (in) (W x H x D) 23 3/4" x 33 5/8" x 24 5/8" Product Weight (lbs) 92.2 lbs Depth with Door Closed with Handle (in) 26 7/8" Depth with Door Open (in) 50 1/2" Carton Dimensions (in) (W x H x D) 28" x 34 3/4" x 29 5/8" Shipping Weight with Carton (lbs) 104.3 lbs LiMITED WARRANTY 1 Year Labor 1 Year Parts 1 Year Control Board and Rack Parts 5 Years Direct Drive Motor 10 Years Stainless Steel Door Liner or Tub Lifetime UPC CODES LDT7808BM (Matte Black Stainless Steel) 048231339916 LDT7808BD (Black Stainless Steel) 048231339919	SmartThinQ® SMART FEATURES	
Works with Google Assistant and Amazon Alexa Smart Diagnosis™ Yes POWER RATINGS ENERGY STAR® Qualified Yes CEE Tier 1 Energy Use (kWh/Year) 258 kWh/Year Water Factor (WF) 2.8 DIMENSIONS / CLEARANCES / WEIGHT Product Dimensions (in) (W x H x D) 23 3/4" x 33 5/8" x 24 5/8" Product Weight (lbs) 92.2 lbs Depth with Door Closed with Handle (in) 26 7/8" Depth with Door Open (in) 50 1/2" Carton Dimensions (in) (W x H x D) 28" x 34 3/4" x 29 5/8" Shipping Weight with Carton (lbs) 104.3 lbs LIMITED WARRANTY Labor 1 Year Parts 1 Year Control Board and Rack Parts 5 Years Direct Drive Motor 10 Years Stainless Steel Door Liner or Tub Lifetime UPC CODES LDT7808BM (Matte Black Stainless Steel) 048231339916	wi-fi Enabled	Yes
SmartDiagnosis™ Yes POWER RATINGS Yes ENERGY STAR® Qualified Yes CEE Tier 1 Energy Use (kWh/Year) 258 kWh/Year Water Factor (WF) 2.8 DIMENSIONS / CLEARANCES / WEIGHT Product Dimensions (in) (W x H x D) 23 3/4" x 33 5/8" x 24 5/8" Product Weight (lbs) 92.2 lbs Depth with Door Closed with Handle (in) 26 7/8" Depth with Door Open (in) 50 1/2" Carton Dimensions (in) (W x H x D) 28" x 34 3/4" x 29 5/8" Shipping Weight with Carton (lbs) 104.3 lbs LIMITED WARRANTY Labor 1 Year Parts 1 Year Control Board and Rack Parts 5 Years Direct Drive Motor 10 Years Stainless Steel Door Liner or Tub Lifetime UPC CODES LDT7808BM (Matte Black Stainless Steel) 048231339916	Voice Activation	Yes
POWER RATINGS ENERGY STAR® Qualified Yes CEE Tier 1 Energy Use (kWh/Year) 258 kWh/Year Water Factor (WF) 2.8 DIMENSIONS / CLEARANCES / WEIGHT Product Dimensions (in) (W x H x D) 23 3/4" x 33 5/8" x 24 5/8" Product Weight (lbs) 92.2 lbs Depth with Door Closed with Handle (in) 26 7/8" Depth with Door Open (in) 50 1/2" Carton Dimensions (in) (W x H x D) 28" x 34 3/4" x 29 5/8" Shipping Weight with Carton (lbs) 104.3 lbs LIMITED WARRANTY Labor 1 Year Parts 1 Year Control Board and Rack Parts 5 Years Direct Drive Motor 10 Years Stainless Steel Door Liner or Tub Lifetime UPC CODES LDT7808BM (Matte Black Stainless Steel) 048231339916	Works with	Google Assistant and Amazon Alexa
ENERGY STAR® Qualified Yes CEE Tier 1 Energy Use (kWh/Year) 258 kWh/Year Water Factor (WF) 2.8 DIMENSIONS / CLEARANCES / WEIGHT Product Dimensions (in) (W x H x D) 23 3/4" x 33 5/8" x 24 5/8" Product Weight (lbs) 92.2 lbs Depth with Door Closed with Handle (in) 26 7/8" Depth with Door Open (in) 50 1/2" Carton Dimensions (in) (W x H x D) 28" x 34 3/4" x 29 5/8" Shipping Weight with Carton (lbs) 104.3 lbs LIMITED WARRANTY Labor 1 Year Parts 1 Year Control Board and Rack Parts 5 Years Direct Drive Motor 10 Years Stainless Steel Door Liner or Tub Lifetime UPC CODES LDT7808BM (Matte Black Stainless Steel) 048231339916 LDT7808BD (Black Stainless Steel) 048231339919	SmartDiagnosis™	Yes
CEE Tier 1 Energy Use (kWh/Year) 258 kWh/Year Water Factor (WF) 2.8 DIMENSIONS / CLEARANCES / WEIGHT Product Dimensions (in) (W x H x D) 23 3/4" x 33 5/8" x 24 5/8" Product Weight (lbs) 92.2 lbs Depth with Door Closed with Handle (in) 26 7/8" Depth with Door Open (in) 50 1/2" Carton Dimensions (in) (W x H x D) 28" x 34 3/4" x 29 5/8" Shipping Weight with Carton (lbs) 104.3 lbs LIMITED WARRANTY Labor 1 Year Parts 1 Year Control Board and Rack Parts 5 Years Direct Drive Motor 10 Years Stainless Steel Door Liner or Tub Lifetime UPC CODES LDT7808BM (Matte Black Stainless Steel) 048231339916 LDT7808BD (Black Stainless Steel) 048231339919	POWER RATINGS	
Energy Use (kWh/Year) 258 kWh/Year Water Factor (WF) 2.8 DIMENSIONS / CLEARANCES / WEIGHT Product Dimensions (in) (W x H x D) 23 3/4" x 33 5/8" x 24 5/8" Product Weight (lbs) 92.2 lbs Depth with Door Closed with Handle (in) 26 7/8" Depth with Door Open (in) 50 1/2" Carton Dimensions (in) (W x H x D) 28" x 34 3/4" x 29 5/8" Shipping Weight with Carton (lbs) 104.3 lbs LIMITED WARRANTY 1 Year Labor 1 Year Parts 1 Year Control Board and Rack Parts 5 Years Direct Drive Motor 10 Years Stainless Steel Door Liner or Tub Lifetime UPC CODES LDT7808BM (Matte Black Stainless Steel) 048231339926 LDT7808BD (Black Stainless Steel) 048231339919	ENERGY STAR® Qualified	Yes
Water Factor (WF) 2.8 DIMENSIONS / CLEARANCES / WEIGHT Product Dimensions (in) (W x H x D) 23 3/4" x 33 5/8" x 24 5/8" Product Weight (lbs) 92.2 lbs Depth with Door Closed with Handle (in) 26 7/8" Depth with Door Open (in) 50 1/2" Carton Dimensions (in) (W x H x D) 28" x 34 3/4" x 29 5/8" Shipping Weight with Carton (lbs) 104.3 lbs LIMITED WARRANTY Labor Labor 1 Year Control Board and Rack Parts 5 Years Direct Drive Motor 10 Years Stainless Steel Door Liner or Tub Lifetime UPC CODES LDT7808BM (Matte Black Stainless Steel) 048231339926 LDT7808BD (Black Stainless Steel) 048231339919	CEE Tier	1
DIMENSIONS / CLEARANCES / WEIGHT Product Dimensions (in) (W x H x D) 23 3/4" x 33 5/8" x 24 5/8" Product Weight (lbs) 92.2 lbs Depth with Door Closed with Handle (in) 26 7/8" Depth with Door Open (in) 50 1/2" Carton Dimensions (in) (W x H x D) 28" x 34 3/4" x 29 5/8" Shipping Weight with Carton (lbs) 104.3 lbs LIMITED WARRANTY 1 Year Labor 1 Year Control Board and Rack Parts 5 Years Direct Drive Motor 10 Years Stainless Steel Door Liner or Tub Lifetime UPC CODES LDT7808BM (Matte Black Stainless Steel) 048231339926 LDT7808BD (Black Stainless Steel) 048231339919	Energy Use (kWh/Year)	258 kWh/Year
Product Dimensions (in) (W x H x D) 23 3/4" x 33 5/8" x 24 5/8" Product Weight (lbs) 92.2 lbs Depth with Door Closed with Handle (in) 26 7/8" Depth with Door Open (in) 50 1/2" Carton Dimensions (in) (W x H x D) 28" x 34 3/4" x 29 5/8" Shipping Weight with Carton (lbs) 104.3 lbs LIMITED WARRANTY 1 Year Parts 1 Year Control Board and Rack Parts 5 Years Direct Drive Motor 10 Years Stainless Steel Door Liner or Tub Lifetime UPC CODES LDT7808BM (Matte Black Stainless Steel) 048231339926 LDT7808BD (Black Stainless Steel) 048231339919	Water Factor (WF)	2.8
Product Weight (lbs) 92.2 lbs Depth with Door Closed with Handle (in) 26 7/8" Depth with Door Open (in) 50 1/2" Carton Dimensions (in) (W x H x D) 28" x 34 3/4" x 29 5/8" Shipping Weight with Carton (lbs) 104.3 lbs LIMITED WARRANTY Var Labor 1 Year Parts 1 Year Control Board and Rack Parts 5 Years Direct Drive Motor 10 Years Stainless Steel Door Liner or Tub Lifetime UPC CODES LDT7808BM (Matte Black Stainless Steel) 048231339926 LDT7808BD (Black Stainless Steel) 048231339919	DIMENSIONS / CLEARANCES / WEIGHT	
Depth with Door Closed with Handle (in) 26 7/8" Depth with Door Open (in) 50 1/2" Carton Dimensions (in) (W x H x D) 28" x 34 3/4" x 29 5/8" Shipping Weight with Carton (lbs) 104.3 lbs LIMITED WARRANTY Labor 1 Year Parts 1 Year Control Board and Rack Parts 5 Years Direct Drive Motor 10 Years Stainless Steel Door Liner or Tub Lifetime UPC CODES LDT7808BM (Matte Black Stainless Steel) 048231339926 LDT7808BD (Black Stainless Steel) 048231339919	Product Dimensions (in) (W x H x D)	23 3/4" x 33 5/8" x 24 5/8"
Depth with Door Open (in) 50 1/2" Carton Dimensions (in) (W x H x D) 28" x 34 3/4" x 29 5/8" Shipping Weight with Carton (lbs) 104.3 lbs LIMITED WARRANTY Labor 1 Year Parts 1 Year Control Board and Rack Parts 5 Years Direct Drive Motor 10 Years Stainless Steel Door Liner or Tub Lifetime UPC CODES LDT7808BM (Matte Black Stainless Steel) 048231339926 LDT7808BD (Black Stainless Steel) 048231339919	Product Weight (lbs)	92.2 lbs
Carton Dimensions (in) (W x H x D) 28" x 34 3/4" x 29 5/8" Shipping Weight with Carton (lbs) 104.3 lbs LIMITED WARRANTY Labor 1 Year Parts 1 Year Control Board and Rack Parts 5 Years Direct Drive Motor 10 Years Stainless Steel Door Liner or Tub Lifetime UPC CODES LDT7808BM (Matte Black Stainless Steel) 048231339926 LDT7808BD (Black Stainless Steel) 048231339919	Depth with Door Closed with Handle (in)	26 7/8"
Shipping Weight with Carton (lbs) 104.3 lbs LIMITED WARRANTY 1 Year Parts 1 Year Control Board and Rack Parts 5 Years Direct Drive Motor 10 Years Stainless Steel Door Liner or Tub Lifetime UPC CODES LDT7808BM (Matte Black Stainless Steel) 048231339926 LDT7808BD (Black Stainless Steel) 048231339919	Depth with Door Open (in)	50 1/2"
LIMITED WARRANTY Labor 1 Year Parts 1 Year Control Board and Rack Parts 5 Years Direct Drive Motor 10 Years Stainless Steel Door Liner or Tub Lifetime UPC CODES LDT7808BM (Matte Black Stainless Steel) 048231339926 LDT7808BD (Black Stainless Steel) 048231339919	Carton Dimensions (in) (W x H x D)	28" x 34 3/4" x 29 5/8"
Labor 1 Year Parts 1 Year Control Board and Rack Parts 5 Years Direct Drive Motor 10 Years Stainless Steel Door Liner or Tub Lifetime UPC CODES LDT7808BM (Matte Black Stainless Steel) 048231339926 LDT7808BD (Black Stainless Steel) 048231339919	Shipping Weight with Carton (lbs)	104.3 lbs
Parts 1 Year Control Board and Rack Parts 5 Years Direct Drive Motor 10 Years Stainless Steel Door Liner or Tub Lifetime UPC CODES LDT7808BM (Matte Black Stainless Steel) 048231339926 LDT7808BD (Black Stainless Steel) 048231339919	LIMITED WARRANTY	
Control Board and Rack Parts 5 Years Direct Drive Motor 10 Years Stainless Steel Door Liner or Tub Lifetime UPC CODES LDT7808BM (Matte Black Stainless Steel) LDT7808BD (Black Stainless Steel) 048231339926 LDT7808BD (Black Stainless Steel) 048231339919	Labor	1 Year
Direct Drive Motor 10 Years Stainless Steel Door Liner or Tub Lifetime UPC CODES LDT7808BM (Matte Black Stainless Steel) 048231339926 LDT7808BD (Black Stainless Steel) 048231339919	Parts	1 Year
Stainless Steel Door Liner or Tub Lifetime UPC CODES LDT7808BM (Matte Black Stainless Steel) 048231339926 LDT7808BD (Black Stainless Steel) 048231339919	Control Board and Rack Parts	5 Years
UPC CODES LDT7808BM (Matte Black Stainless Steel) 048231339926 LDT7808BD (Black Stainless Steel) 048231339919	Direct Drive Motor	10 Years
LDT7808BM (Matte Black Stainless Steel) 048231339926 LDT7808BD (Black Stainless Steel) 048231339919	Stainless Steel Door Liner or Tub	Lifetime
LDT7808BD (Black Stainless Steel) 048231339919	UPC CODES	
·	LDT7808BM (Matte Black Stainless Steel)	048231339926
LDT7808ST (Stainless Steel) 048231339803	LDT7808BD (Black Stainless Steel)	048231339919
	LDT7808ST (Stainless Steel)	048231339803

LG DISHWASHERS

LDT7808_

Top Control wi-fi Enabled Dishwasher with QuadWash™ and TrueSteam®

QUICK INSTALL & CLEARANCES

For full installation directions/clearances please refer to the corresponding User Manual and Installation Guide.

DIMENSIONS / CLEARANCES / WEIGHT		
Product Dimensions (in) (W x H x D)	23 3/4" x 33 5/8" x 24 5/8"	
Depth with Door Closed with Handle (in)	26 7/8"	
Depth with Door Open (in)	50 1/2"	
Carton Dimensions (in) (W x H x D)	28" x 34 3/4" x 29 5/8"	
POWER RATINGS		
ENERGY STAR® Qualified	Yes	
CEE Tier	1	
Energy Use (kWh/Year)	258 kWh/Year	
Water Factor (WF)	2.8	

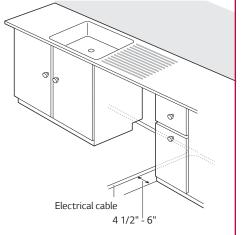






PREPARING ELECTRICAL W

- Operate this appliance with the correct voltage as shown in your User Manual and on the rating plate. Connect it to a dedicated, properly grounded branch circuit which is protected by a time delay fuse. Connect the appliance using 3-wires, including a ground wire.
- If an outlet and other power connector are used, it should be in an accessible location adjacent to
- and not behind the dishwasher and within 4 ft. of the dishwasher's side
- The wiring must be grounded properly. If in doubt, have it checked by a qualified electrician. Do not connect any other appliance to the same outlet.
- Route the wiring.
- Make sure the electrical cable is oriented in the right side channel.

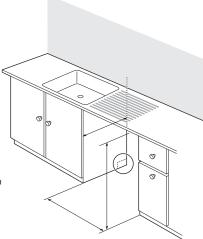


WARNING

- For personal safety, remove house fuse or open circuit breaker before installation.
- Do not use an extension cable or adapter with this dishwasher
- If you find any damage to the dishwasher, contact your retailer or contractor.

PREPARING CABINET OPENING

- This dishwasher is designed to fit a standard dishwasher opening. An opening may be needed on both sides to route plumbing and electrical connections.
- Select a location as close to the sink as possible for easy connections to water and
- To ensure proper drainage, install the dishwasher no more than 12 ft. from the sink
- If installing the dishwasher in a corner, leave a minimum of 2" between the dishwasher and the adjacent wall.
- To allow for proper clearance of plumbing and electrical, use the template included with the literature to determine the clearance on the side of the cabinet where the cabinet meets the back wall. Using a 2 1/2" diameter hole saw. drill a hole in the target area as shown on the template.



WARNING

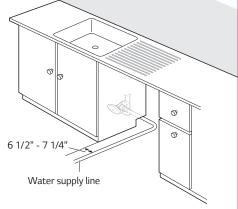
Don't use existing holes unless they are in the target area. Otherwise, the water supply and drain hose may be damaged by being crushed or kinked.

CAUTION

Failure to properly locate the hole for the water and drain lines may prevent the dishwasher from installing flush with the cabinets and could result in kinked or damaged lines. Installation damage is not covered by the warranty, and leaks caused by improper installation may result in property damage.

PREPARING WATER SUPPLY CONECTION

- Make sure the house water supply is turned off before connecting the dishwasher water lines.
- Connect the dishwasher to a hot water supply with a temperature range between 120 °F (49 °C) and 149 °F (65 °C). This temperature range provides the best washing results and shortest cycle time. To prevent damage to dishes, the temperature should not exceed 149 °F (65 °C).
- When connecting the dishwasher water line, sealing tape or compound should be used on pipe threads to avoid leaks. Tape or compound should not be used on compression
- The water supply tube must be located in the left side channel.



NOTE

Use new hoses when connecting to the water supply. Do not reuse old hoses.