BEVERAGE COOLER

SINGLE ZONE

Harmoniously integrate the new Presrv[™] Panel Ready Beverage Cooler into any space to match your cabinetry with ease. Featuring a Full-Extension Wood Rack to hold your favorite wine and craft brew;

PreciseTemp™ temperature control for maintaining accurate temperatures; and Active Cooling Technology to ensure even cooling.





Shown with overlay panel and matte black handle, not included



Full-Extension Wood Rack



PreciseTemp™

How Presrv™ Stands Out:



PreciseTemp™

Multiple internal sensors help maintain accurate temperatures



Vibration Dampening System

Noise and vibration is reduced to minimize wine disturbance



Active Cooling Technology

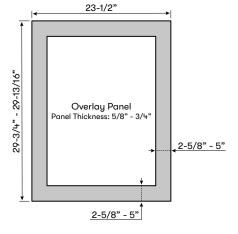
An on-board computer controls an active cooling fan to provide temperature stability and even cooling



3-Color LED Lighting

Available in Cloud White, Deep Blue and Amber

Overlay Panel Dimensions



BEVERAGE COOLER

SINGLE ZONE



MODEL

Single Zone Beverage Cooler PRB24C01BPG

Size 24"

Dimensions 23-7/8"W x 33-7/8"H x 23-3/4"D*

Weight 110lbs

Installation Type Compact / Built-in / Freestanding

Refrigerant Type R600a

FEATURES

Capacity 13 bottles (750 ml), 84 12oz cans or

7 bottles (750 ml), 112 12oz cans

Volume5.6 cu/ftTemperature Range34° - 50° FSound Level39 dBA

Door Finish Panel Ready + Glass

Cabinet FinishBlackInterior FinishBlackField-Reversible DoorYesZero-Clearance Door HingeYes

Door GlassDual-pane, Low-e Argon-filled**Shelving - Wood1 full-extension, black wood rackShelving - Beverage2 adjustable, transparent-gray glass

shelves w/ airflow openings

Controls Electronic Capacitive Touch

Lighting 3-Color LED

Cloud White, Deep Blue, Amber
Panel Ready

Yes. 5%" or 3%" thickness

Panel Ready

Yes, 5%" or 34" thickness

Door Open Alarm

Yes, after 3 minutes

Sabbath Mode yes

Air Filtration Yes, w/ carbon filter

PreciseTemp™ Yes
Active Cooling Technology Yes
Vibration Dampening System Yes

AC POWER 115V, 60Hz at Max. 1.5A

OPTIONAL ACCESSORIES

Contemporary Handle Kit
Contemporary Handle Kit
Contemporary Handle Kit
Contemporary Handle Kit
Pro Handle Kit

Glass Shelf 50150027

WARRANTY 2 years parts, 5 years compressor

1 year labor

^{*}Depth dimension based on ¾" thick panel

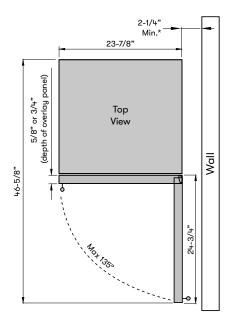


**Dual-pane, argon-filled glass improves insulation to minimize heat exchange and increases soundproofing characteristics.

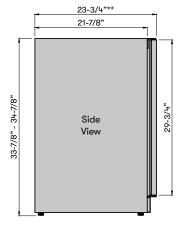
The Low-e coating helps minimize the amount of UV and infrared light that passes through the glass door.

Transforming the Kitchen through Design, Discovery, and Care

Specifications subject to change, check zephyronline.com for up-to-date information. Zephyr | 2277 Harbor Bay Parkway, Alameda, CA 94502 | 888.880.8368



*When using an optional Zephyr handle



**Depth with 3/4" thick overlay panel

