# SOPS76TM-1EL

# 30" Built-In Multifunction Oven





# **AVAILABLE FINISHES / COLOR OPTIONS**



SOPS76TM-1EL

Stainless Steel Trim and Black Glass

#### **KEY FEATURES**

#### Size to Suit

Gives you an extra-large capacity for holding your largest turkeys and roasts. It also lets you prepare multiple dishes at the same time.

# **Glass-Touch Display**

Gives an intuitive glass touchscreen experience that's easy to wipe clean.

#### **Digital Clock and Kitchen Timer**

A digital clock shows the time and displays the timer when cooker, allowing you to monitor how long your food has been cooked.

### **Temperature Probe**

Allows accurate measurement of internal temperatures of meats, poultry, and casseroles without having to open the oven so that food can be cooked perfectly.

#### **Self-Cleaning Cycle**

Uses high temperatures to power through soils in the oven cavity, requiring only a quick wipe-down at the end of the cycle.



#### **GENERAL PROPERTIES**

Fuel type: Electric

Construction: Built-in

**Color:** Stainless steel trim and black glass

#### **CAPACITY**

135L (4.8 cu.ft.) Capacity

#### **CONTROLS**

Electric touch controls

#### **FEATURES**

Self-Clean

Temperature Probe

**Broil Element** 

Hidden Bake Element

**Delay Start** 

Bright interior lighting

Kitchen Timer

Warming mode

Child safety lock

#### **OVEN CAVITY**

Oven color: Gray porcelain with white dots

Top Heater Power: 3500W Lower Heater Power: 3000W

Oven light qty: 1, rear

2 chrome plated racks including a Gliding Rack

6 Rack positions

Bake: 150°F-550°F

Convection Bake: 150°F-550°F Convection Roast: 150°F-550°F

**Broil:** Low-High

#### **TECHNICAL DETAILS**

# Product Dimensions In/mm (W/H/D)

30" / 295/16" / 25"

762mm / 744mm / 635mm

#### Cut Out Dimensions In/mm (W/H/D)

min.  $28^{7/16"}$  - max.  $28^{5/8"}$  /  $29^{7/16"}$  / min.  $23^{7/16"}$  - max.  $23^{5/8"}$ 

min. 723mm - max. 727mm / 748mm / min. 596mm - max. 600mm

#### **TECHNICAL INFORMATION**

**Voltage:** 208-240V

Frequency: 60HZ

# SOPS76TM-1EL

# **Installation Details**

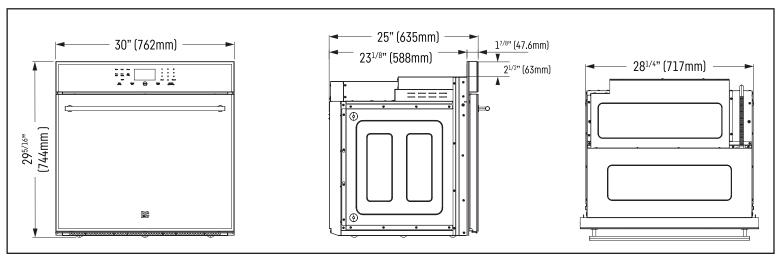
# RC

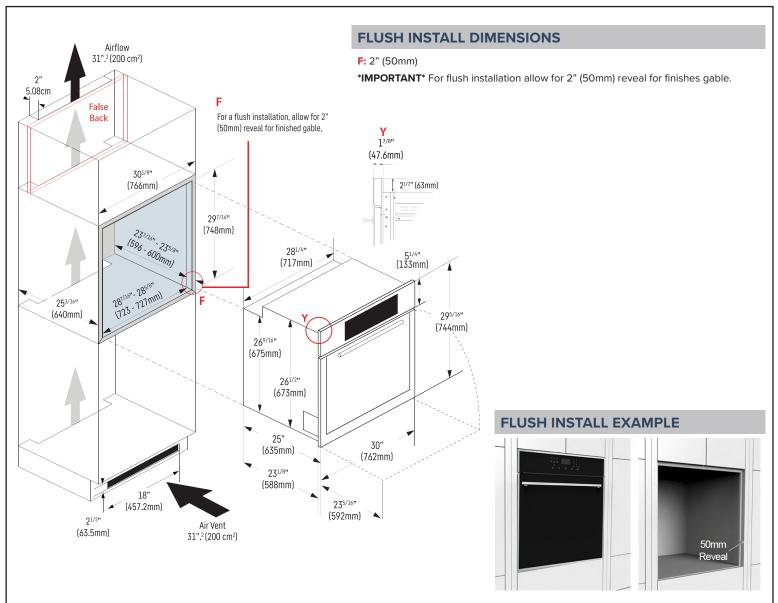
# PRODUCT DIMENSIONS (W/H/D - INCH/MM)

30" / 29<sup>5/16"</sup> / 25" 762mm / 744mm / 635mm

# **CUT-OUT DIMENSIONS (W/H/D - INCH/MM)**

min.  $28^{7/16^\circ}$  - max.  $28^{5/8^\circ}$  /  $29^{7/16^\circ}$  / min.  $23^{7/16^\circ}$  - max.  $23^{5/8^\circ}$  min. 723mm - max. 727mm / 748mm/ min. 596mm - max. 600mm



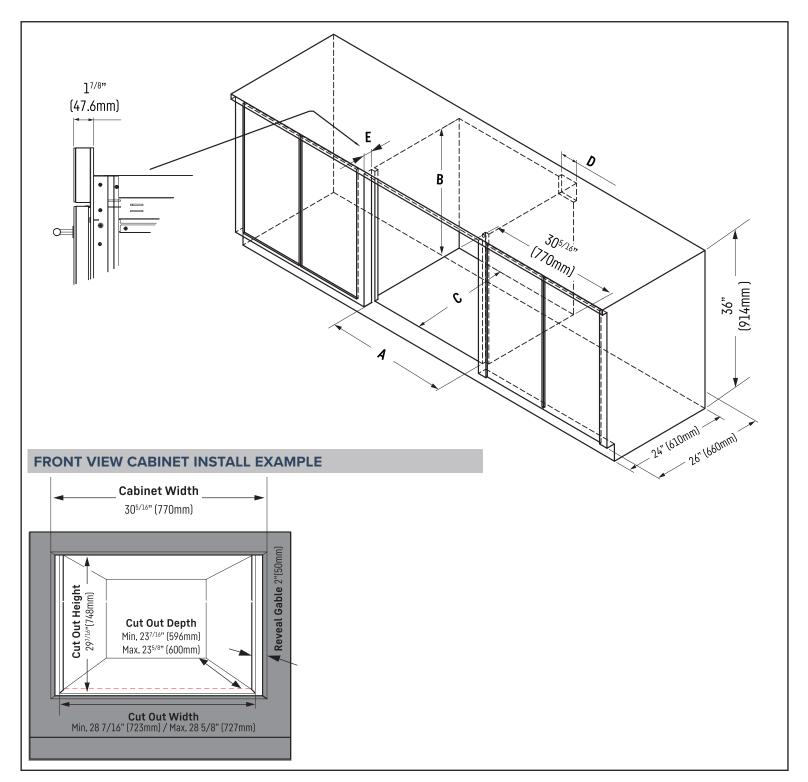



# SOPS76TM-1EL





DIMENSIONS	DESCRIPTION	30" SINGLE	DIMENSIONS	DESCRIPTION	30" SINGLE
Α	Cut-Out Width	Min. 28 7/16" (723mm) Max. 28 5/8" (727mm)	D	Power Cord Via Hole	4" (101mm)
В	Cut-Out Height	29 7/16" (748mm)	E	Panel to mounting screw dimensions	2" (50mm)
С	Cut-Out Depth	Min. 23 7/16" (596mm) Max. 23 5/8" (600mm)			





# WARRANTY INFORMATION

Porter & Charles Appliances are designed and manufactured to the highest standards. Each appliance is covered by a comprehensive 2-year parts and labour warranty. Refer to product warranty policy for complete terms and conditions.

# **FOR PARTS & SERVICE**

Euro-Parts & Service 39822 Belgrave Road, Belgrave, ON. NOG 1E0 1 866 722 2262 www.euro-parts.ca • parts@euro-parts.ca • service@euro-parts.ca

Porter & Charles appliances are imported and distributed in North America by Euro-Line Appliances Inc. For more information, please visit one of our showrooms or www.ela.ca / www.elawest.ca

# EURO-LINE APPLIANCES INC.

871 Cranberry Court, Oakville, ON L6L 6J7 Canada 905.829.3980 1-800.421.6332 info@ela.ca

# EURO-LINE APPLIANCES INC.

101-1014 Homer Street, Vancouver, BC V6B 2W9, Canada 604.235.3980 1-855.ELA.WEST (352.9378) infowest@ela.ca