





CONTROLS AND FUNCTIONS

Temperature zone(s) Single zone 1-10°C

Temperature range

Configuration Single door

Control Electronic touch control

Door swing Field reversible

Interior lighting White LED

Product type Beverage center

3 height-adjustable glass Shelves type

shelves

Door open alarm Yes

SPECIFICATIONS AND DIMENSIONS

23 ½" (W) x 21 11/6"(D) x 34" (H) Dimensions

Capacity 140 cans

Color cabinet Black

Door finish Stainless steel door

Glass door UV tinted with Low-E

Argon gas

Kick plate Black

Handle Tubular pro

Installation Built-in or freestanding


Warranty 2 years parts and labor 5 years sealed system

(parts only)

UPC Code 628173081055

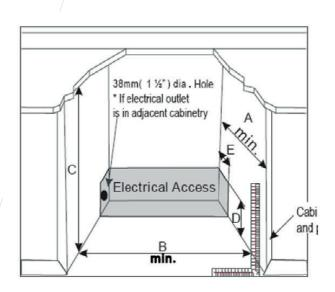


DIMENSIONS

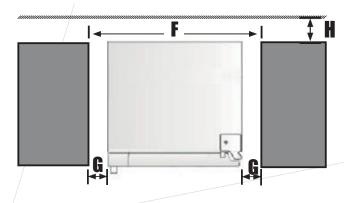


Product dimension		Inches
Α	Product height	34"
В	Product width	23 ½"
С	Product depth (Excluding door)	21 11/16"
D	Product depth (Including door without handle)	23 ½"
E	Product Depth (Including door and handle)	25 ½"
Cabinet opening		
F	Width - Door flush installation	24"
Minimum Clearance		
G	Side clearance - Flush with door - Full door rotation	1/4"
Н	Rear clearance	1"

INSTALLATION



Flush fit installation



Α	610mm (min.24")
В	610mm (24")
С	883mm (34 ¾")
D	152mm (6")
E	51mm (2") 25 mm (1") if electrical outlet is in adjacent cabinetry